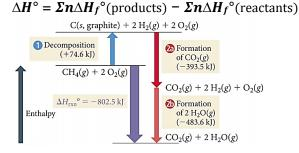
Inspired by Paul Groves

- The 1<sup>st</sup> Law of Thermodynamics -The energy of the universe is constant.
- 2. Endothermic +q<sub>sytem</sub> -q<sub>surroundings</sub> Exothermic -q<sub>system</sub> +q<sub>surroundings</sub>
- Specific heat the amount of energy it takes to raise 1g of a substance by 1°C Molar heat – the amount of energy it takes to raise 1mol of a substance by 1°C
- **4.** The larger the specific heat, the more energy it takes to raise the temperature. Will heat slower.
- **5.**  $Q = mC\Delta T$
- 6. Calorimetry:

 $\begin{array}{l} Q_{substance \ 1} = - \ Q_{substance \ 2} \\ T_{final \ substance \ 1} = T_{final \ substance \ 2} \\ Temp \ is \ in \ CELSIUS \ not \ Kelvins \ for \ this \ topic! \\ 1 \ kJ = 1000 \ J \qquad 1 \ calorie = 4.184 \ J \end{array}$ 

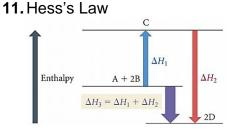
- 7. Standard State = the form of the element that has  $\Delta H_f^\circ=0$  and  $\Delta G_f^\circ=0$ 
  - Pure gas at 1atm pressure
  - Pure solid or liquid in most stable at 1atm and temp of interest (usually 25°C)
  - Substances with a 1M solution
- 8. Formation Reactions the reaction of elements in their standard state to form one mole of a pure compound
  - Can have fractions as coefficients because making 1mol of the product.
  - C(s, graphite) +  $\frac{1}{2}$  O<sub>2</sub>(g)  $\rightarrow$  CO(g)
- 9. Enthalpy change:



## A BLUFFER'S GUIDE

**10.** Bond Energy: ΣH(Bonds Broken) – ΣH(Bonds Formed)

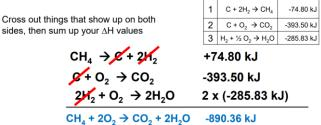
"takes to break" and "free to form"	
+	-
endothermic	exothermic



- 12. Relationship between modifying the chemical equation and the  $\Delta H_{rxn}$  value
  - Multiplying a reaction by a number = multiply ΔH<sub>rxn</sub> by the same number
  - Reversing a reaction to go backwards
    = flip the algebraic sign on ΔH<sub>rxn</sub>

## 13. Example Hess's Law Problem:

Calculate  $\triangle H$  for the combustion of methane, CH<sub>4</sub>: CH<sub>4</sub> + 2O<sub>2</sub>  $\rightarrow$  CO<sub>2</sub> + 2H<sub>2</sub>O



ΔH°

14.

## Heating and Cooling Curves

This is an example of water – can be done with any substance but the temperature values will be different. Also please note that the slope and length of lines are not drawn to scale. It is traditional to just draw the heating curve. A cooling curve would just be the opposite direction!

